
How to Cash in to Citizens Pay





Ways to Cash in to Citizens Pay Account





You can easily add money your Citizens Pay account just by telling your mobile number and amount at nearest Citizens Pay Agents.



2. G&G and Capital Shops

You can easily add money your Citizens Pay account just by telling your mobile number and amount at nearest G&G and Capital Shops.



3. Myanmar Citizens Bank (Branches)

You can easily add money your Citizens Pay account just by telling your mobile number and amount at nearest branch of Myanmar Citizens Bank (MCB) and by linking your MCB Bank Account (If you have).

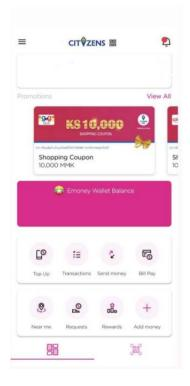


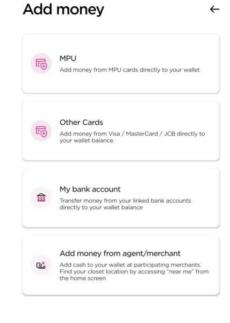
4. MPU/ JCB/ Visa/ MasterCards

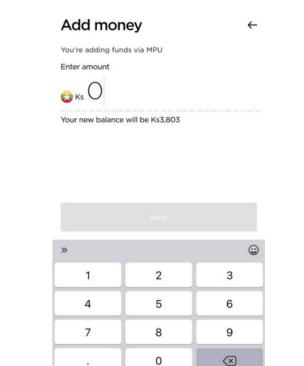
You can add money your Citizens Pay account via MPU/ JCB/ Visa/ MasterCards.



How to add money Citizens Pay via Local MPU Cards (*MPU Card have to be registered E-commerce.)







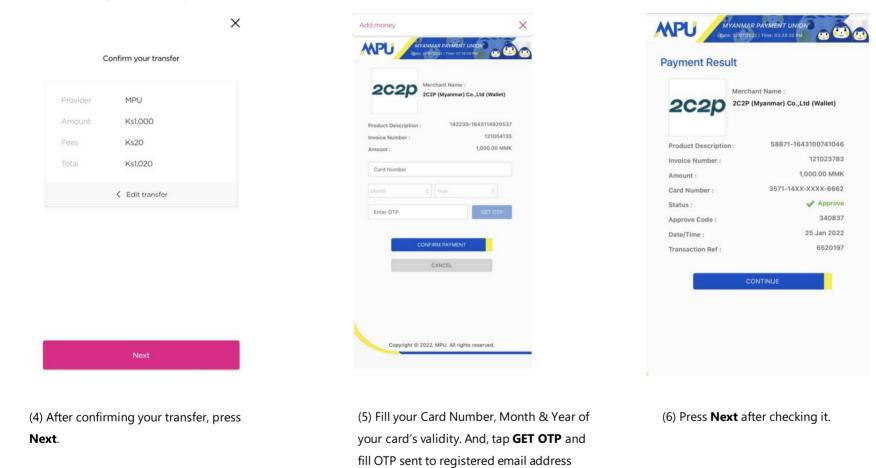
(2) To add money from MPU Cards, select **MPU**.

(3) Enter the amount that you want to add and press **Next (နောက်တစ်ဆင့်)**.

(*MPU Card have to be registered E-commerce.)

(1) Log in Citizens Pay account and choose **Add money (ငွေသွင်းရန်)**.

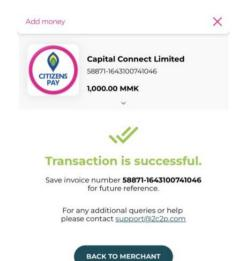


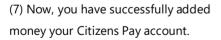


and then, press CONFIRM PAYMENT.

How to add money Citizens Pay via Local MPU Cards

How to add money Citizens Pay via Local MPU Cards







Thank You



